EUC-042SxxxDS(PS)

Rev. P

#### 42W Constant Current IP66 Driver

#### **Features**

- High Efficiency (Up to 90%)
- Second Generation with Improved Performance
- Active Power Factor Correction (Typical 0.95)
- **Constant Current Output**
- Waterproof (IP66) and Damp Location
- **Dimming Control** .
- All-Around Protection: OVP, SCP, OLP, OTP
- SELV and Class 2
- UL Type TL (Temperature Limited)

### **Description**

The EUC-042SxxxDS(PS) series operates from a 90 ~ 305 Vac input range. They are designed to be highly efficient and highly reliable. Features include dimming control, over voltage protection, short circuit protection, over load protection, and over temperature protection.

#### **Models**

Output	Input Voltage	Output Voltage	Max. Output	Typical Efficiency	Power	Factor	Model Number	
Current	Range(1)	Range	Power	(2)	120Vac	220Vac		
350 mA	90 ~ 305 Vac	60~120Vdc	42 W	90.0%	0.96	0.95	EUC-042S035DS(PS)(3)	
450 mA	90 ~ 305 Vac	47~94 Vdc	42 W	89.0%	0.96	0.95	EUC-042S045DS(PS)(3)	
530 mA	90 ~ 305 Vac	40~79 Vdc	42 W	89.0%	0.96	0.95	EUC-042S053DS(PS)(3)	
700 mA	90 ~ 305 Vac	28~56 Vdc	39 W	89.0%	0.96	0.95	EUC-042S070DS(PS)(4)(6)	
1050 mA	90 ~ 305 Vac	20~38 Vdc	40 W	88.0%	0.96	0.95	EUC-042S105DS(PS)(5)(6)	
1280 mA	90 ~ 305 Vac	17~32 Vdc	42 W	87.0%	0.96	0.95	EUC-042S128DS(PS)(5)(6)	
1400 mA	90 ~ 305 Vac	15~30 Vdc	42 W	87.0%	0.96	0.95	EUC-042S140DS(PS)(5)(6)	
1750 mA	90 ~ 305 Vac	12~24 Vdc	42 W	87.0%	0.96	0.95	EUC-042S175DS(PS)(5)	

Notes: (1) UL, FCC certified input voltage range: 100-277Vac; other certified input voltage range except UL, FCC: 100-240Vac.

(2) Measured at full load and 220 Vac input.

(3) Non-Class 2 output (USR & CNR).

(4) Class 2 output (USR), Non-Class 2 output (CNR).

(5) Class 2 output (USR & CNR).

(6) Meet with KC Certification.

### **Input Specifications**

Parameter	Min.	Тур.	Max.	Notes
Input Voltage	90 V	-	305 V	
Input Frequency	47 Hz	-	63 Hz	

1/11

Specifications are subject to changes without notice.





🗰 🔣 🔂 🕻 🔘

Rev. P

EUC-042SxxxDS(PS)

42W Constant Current IP66 Driver

## Input Specifications (Continued)

Parameter	Min.	Тур.	Max.	Notes	
Lookago Current	-	-	0.75 MIU	UL8750; 277Vac/ 60Hz	
Leakage Current	-	-	0.70 mA	IEC60598-1; 240Vac/ 60Hz	
	-	- 0.7 A Measu		Measured at full load and 100 Vac input.	
Input AC Current	-	-	0.3 A	Measured at full load and 220 Vac input.	
Inrush Current(I <sup>2</sup> t)	-	-	0.32 A <sup>2</sup> s	At 220Vac input 25 <sup>°</sup> C Cold Start. Duration=200 μs, 10%lpk-10%lpk. See Inrush Current Waveform for the details.	
Power Factor	0.90	-	-		
THD		-	20%	At 100-277Vac, 75%-100%load(31.5~42W)	

### **Output Specifications**

Parameter	Min.	Тур.	Max.	Notes
Output Current Tolerance	-5% l <sub>o</sub>	-	5% I <sub>O</sub>	
No Load Output Voltage				
I <sub>o</sub> = 350 mA	-	-	132 V	
l <sub>o</sub> = 450 mA	-	-	104 V	
l <sub>o</sub> = 530 mA	-	-	87 V	
l <sub>o</sub> = 700 mA	-	-	59 V	
l <sub>o</sub> = 1050 mA	-	-	42 V	
l <sub>o</sub> = 1280 mA	-	-	37 V	
I <sub>0</sub> = 1400 mA	-	-	34 V	
l <sub>o</sub> = 1750 mA	-	-	27 V	
Total Output Current Ripple (pk-pk)	-	-	50%l <sub>o</sub>	Related to V-I Curve of the LED
Output Current Overshoot / Undershoot	-	-	10%I <sub>0</sub>	At full load condition
Line Regulation	-	-	±1%	Measured at full load condition
Load Regulation	-	-	±3%	Measured at full load condition
Turn en Deleu Time	-	0.40 s	0.75 s	Measured at 120Vac input, 75%load-100%load
Turn-on Delay Time	-	0.30 s	0.50 s	Measured at 220Vac input, 75%load-100%load
Temperature Coefficient of Iomax	-	-	0.2%/°C	Case temperature = 0°C ~Tc max
12V Auxiliary Output Voltage	10.8 V	12 V	13.2 V	
12V Auxiliary Output Source Current	0 mA	-	20 mA	Return terminal is "Dim-".

**Note:** All specifications are typical at 25°C unless otherwise stated.

Fax: 86-571-86601139

EUC-042SxxxDS(PS)

Rev. P

### **General Specifications**

Parameter	Min.	Тур.	Max.	Notes
Efficiency at 120 Vac input:				
I <sub>O</sub> = 350 mA	87%	89%	-	
I <sub>O</sub> = 450 mA	86%	88%	-	
I <sub>O</sub> = 530 mA	86%	88%	-	Measured at full load and steady-state
I <sub>0</sub> = 700 mA	86%	88%	-	
I <sub>O</sub> = 1050 mA	85%	86%	-	temperature in 25℃ ambient.
I <sub>0</sub> = 1280 mA	84%	86%	-	
I <sub>O</sub> = 1400 mA	84%	85%	-	
I <sub>O</sub> = 1750 mA	84%	85%	-	
Efficiency at 220 Vac input:				
I <sub>o</sub> = 350 mA	88%	90%	-	
I <sub>0</sub> = 450 mA	87%	89%	-	
l <sub>o</sub> = 530 mA	87%	89%	-	Management at full land, and at a due state
$I_0 = 700 \text{ mA}$	87%	89%	-	Measured at full load and steady-state
I <sub>O</sub> = 1050 mA	86%	88%	-	temperature in 25℃ ambient.
$I_0 = 1280 \text{ mA}$	85%	87%	-	
$I_0 = 1400 \text{ mA}$	85%	87%	-	
$I_0 = 1750 \text{ mA}$	85%	87%	-	
Efficiency at 277 Vac input:	00 /0	0170	_	
$I_0 = 350 \text{ mA}$	88%	90%		
$I_0 = 350 \text{ mA}$ $I_0 = 450 \text{ mA}$	87%	90% 89%	-	
	87%	89%	-	
l <sub>o</sub> = 530 mA l₀ = 700 mA			-	Measured at full load and steady-state
0	87% 86%	89% 88%	-	temperature in 25°C ambient.
I <sub>0</sub> = 1050 mA			-	
$I_0 = 1280 \text{ mA}$	85%	87%	-	
$I_0 = 1400 \text{ mA}$	85%	87%	-	
l <sub>o</sub> = 1750 mA	85%	87%	-	
No Load Power Dissipation	-	-	6 W	
MTBF	327,000 Hours	-	-	Measured at 120Vac input, 80%Load and 25°C ambient temperature (MIL-HDBK-217F)
	TIOUIS			
Life There	116,	116,000		Measured at 120Vac input, 80%Load and 60°C
Life Time	-	Hours	-	Case temperature. See life time vs. Tc curve for
				the details
Operating Case				
Temperature for Safety	<b>-40</b> ℃	-	<b>+90</b> ℃	
Tc_s				
Operating Case				
Temperature for Warranty	<b>-40</b> ℃	-	<b>+70</b> ℃	Humidity: 10% RH to 100% RH.
Tc_w				
Operating Case				
Temperature	<b>-40</b> ℃		<b>+72</b> ℃	
for Type TL Tc_TL				
Storage Temperature	<b>-40</b> ℃	-	<b>+85</b> ℃	Humidity: 5% RH to 100% RH
Dimensione		1		
Dimensions			~~	
Inches (L × W × H)		74 × 2.76 × 1		
Millimeters (L × W × H)	95 × 70 × 32			
Net Weight	-	390 g	-	

Note: All specifications are typical at 25°C unless otherwise stated.

EUC-042SxxxDS(PS)

Rev. P

**Dimming Specifications** 

Parameter	Min.	Тур.	Max.	Notes
Absolute Maximum Voltage on the 0~10V Input Pin	0 V	-	15 V	
Source Current on 0~10V Input Pin	0 uA	200 uA	250 uA	
Dimming Output Range	10%Iomax		100%lomax	
Recommended Dimming Input Range	0 V	-	10 V	

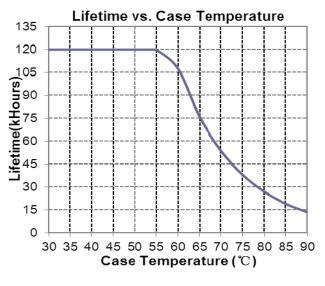
## Safety & EMC Compliance

Safety Category	Standard
UL/CUL	UL 8750,UL 1310,CAN/CSA-C22.2 No. 250.13-12,CAN/CSA-C22.2 No. 223-M91
CE	EN 61347-1, EN61347-2-13
CCC	GB 19510.1, GB 19510.14
KS	KS C 7655: 2011
EMI Standards	Notes
EN 55015 <sup>(1)</sup>	Conducted emission Test & Radiated emission Test
EN 61000-3-2	Harmonic Current Emissions
EN 61000-3-3	Voltage Fluctuations & Flicker
	ANSI C63.4:2009 Class B
FCC Part 15 <sup>(1)</sup>	This device complies with Part 15 of the FCC Rules. Operation is subject to the following two conditions: [1] this device may not cause harmful interference, and [2] this device must accept any interference received, including interference that may cause undesired operation.
EMS Standards	Notes
EN 61000-4-2	Electrostatic Discharge (ESD): 8 kV air discharge, 4 kV contact discharge
EN 61000-4-3	Radio-Frequency Electromagnetic Field Susceptibility Test-RS
EN 61000-4-4	Electrical Fast Transient / Burst-EFT
EN 61000-4-5	Surge Immunity Test: AC Power Line: line to line 2 kV
EN 61000-4-6	Conducted Radio Frequency Disturbances Test-CS
EN 61000-4-8	Power Frequency Magnetic Field Test
EN 61000-4-11	Voltage Dips
EN 61547	Electromagnetic Immunity Requirements Applies To Lighting Equipment

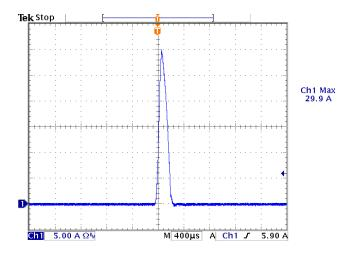
EUC-042SxxxDS(PS)

**Note:** (1) This LED driver meets the EMI specifications above, but EMI performance of a luminaire that contains it depends also on the other devices connected to the driver and on the fixture itself.

### Lifetime vs. Case Temperature Curve



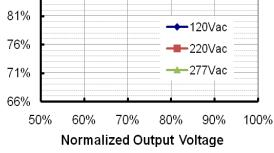
### **Inrush Current Waveform**

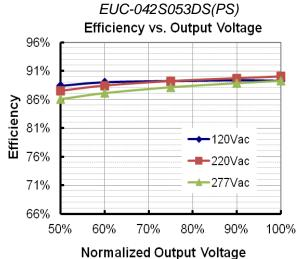


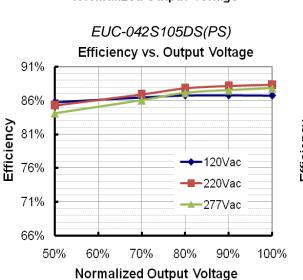
Rev. P

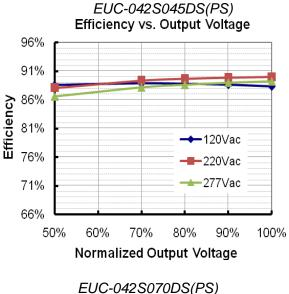
EUC-042SxxxDS(PS)

Efficiency vs. Load EUC-042S035DS(PS) Efficiency vs. Output Voltage 96% 91% 86% 81% 76%

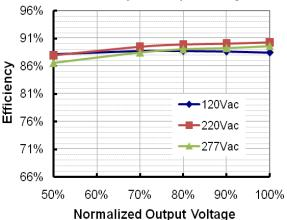




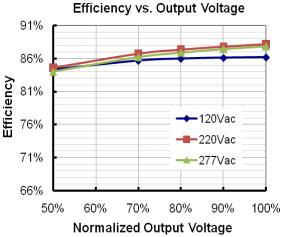




Efficiency vs. Output Voltage



EUC-042S128DS(PS)

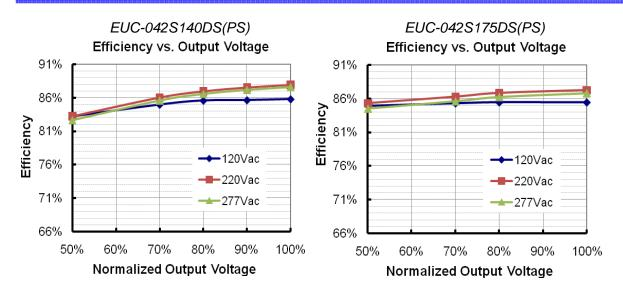


6/11

Specifications are subject to changes without notice.

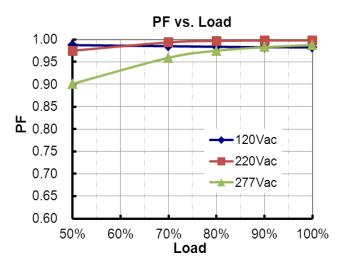
Rev. P

#### 42W Constant Current IP66 Driver

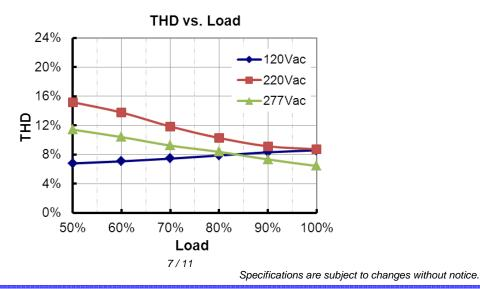


**Power Factor Characteristics** 

EUC-042SxxxDS(PS)



### **Total Harmonic Distortion**



Rev. P

EUC-042SxxxDS(PS)

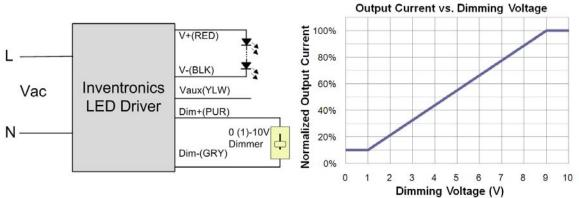
**Protection Functions** 

Parameter	Notes
Over Voltage Protection	Limits output voltage at no load and in case the normal voltage limit fails.
Short Circuit Protection	Auto Recovery. No damage shall occur when any output operating in a short circuit condition. The power supply shall be self-recovery when the fault condition is removed.
Over Temperature Protection	Auto Recovery. Returning to normal after over temperature is removed.

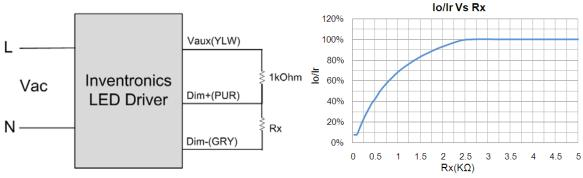
### **Dimming Control**

### • 0-10V Dimming

The dimmer control may be operated from either a dimmer or from an input signal of 0 - 10 Vdc. The recommended implementation is provided below.



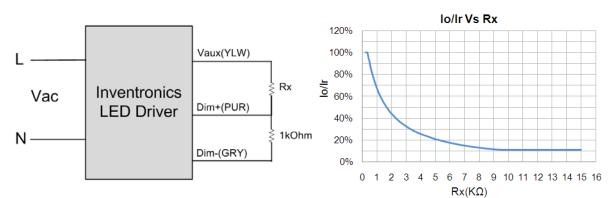




**Implementation 2: External Resistor** 

Rev. P

#### 42W Constant Current IP66 Driver

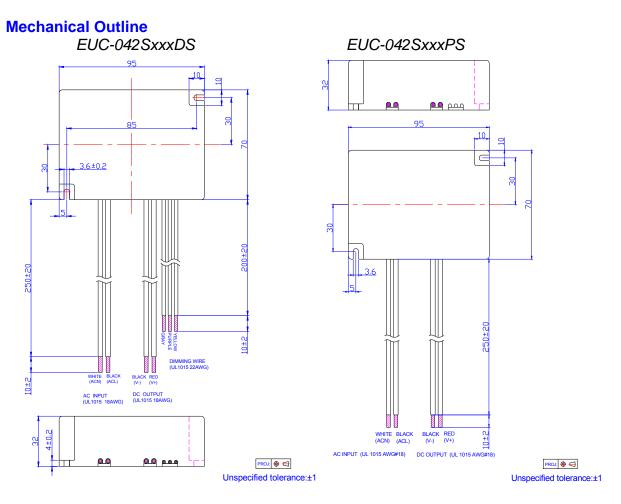


### **Implementation 3: External Resistor**

#### Notes:

EUC-042SxxxDS(PS)

- 1. Do not connect the Dim- to the V-, otherwise, the LED driver cannot work normally.
- 2. If 0-10V dimming is not used, Dim + can be either open or connected to Vaux.



### **RoHS Compliance**

Our products comply with the European Directive 2011/65/EC, calling for the elimination of lead and other hazardous substances from electronic products.

Specifications are subject to changes without notice.

EUC-042SxxxDS(PS)

Rev. P

## **Revision History**

Change	Dev	Description of Change						
Date	Rev.	ltem	From	То				
2012-02-17	А	Preliminary Datasheets First Release	/	/				
2012-03-21	В	EUC-042S105DS(PS) CUL Class 2 added	/	/				
		EUC-042S105DS(PS)-0001	/	Added				
0040.05.05	0	EN 61000-4-5 line to line 2 kV, line to earth 4 kV	/	Corrected				
2012-05-25	С	Life time	/	50,000 Hours				
		EUC-042S070DS(PS)-0001	/	Added				
		EUC-042S070DS(PS)-0001, EUC-042S105DS(PS)-0001	/	Deleted				
2012-06-06	D	Notes of life time	/	Updated				
		Life time vs. Tc Curve	/	Added				
2012-07-02	Е	Description of OTP	/	Updated				
2012-07-17	F	Max Case Temperature	/	Updated				
2012-7-30	G	Min Operating Temperature	-20℃	<b>-40</b> ℃				
		Derating Curve	/	Updated				
		Inrush Current	60A	70A				
2012-08-20	Н	Inrush Current(I2t)	/ 60A / /	Added				
		Temperature coefficient	/	Added				
		Life time	Min 50,000hrs	Typical 116,000hrs				
		Life time Curve	/	Updated				
2012-11-16	I	lo/Ir Vs Rx Curve	/	Added				
		THD Curve	/	Added				
		EFF and PF Curve of other models	/	Added				
		Inrush Current(I <sup>2</sup> t) corrected	0.16 A <sup>2</sup> s	0.32 A <sup>2</sup> s				
2013-05-22	J	Duration of Inrush Current corrected	100 µs	200 µs				
		Mechanical Outlinecable length corrected	1	Updated				
0040 44 07	14	Model 530mA	/	Added				
2013-11-25	K	Mechanical Outline-Dimming wires updated	UL1015 26AWG	UL1015 22AWG				
2014-05-27	L	ENEC certificate	/	Added				

EUC-042SxxxDS(PS)

Rev. P

### **Revision History (Continued)**

Change	Rev.	Description of Change							
Date	Rev.	Item	From	То					
		Warranty Tc	/	Added					
		Environmental Specifications	/	Deleted					
2015-08-04	Μ	Inrush Current Waveform	/	Added					
2015-06-04		CCC certificate	/	Added					
		CQC certificate	./	Deleted					
		Source Current on 0~10V Input Pin Max.	200 uA	250 uA					
		KS Certification	/	Added					
2015-12-31	Ν	KC Certification-EUC-042S070/105/128/140DS(PS)	/	Added					
		Net Weight	350 g	390 g					
		UL Type TL	/	Added					
2016-04-18	0	KS Certificate Regulation	/	Added					
		Note of EMI Standard	/	Added					
2016-08-02	Ρ	Turn-on Delay Time at 120Vac	Max.=1.0 s	Max.=0.75 s					

11/11

Fax: 86-571-86601139